RFD22301, RFD22102 CE • ETSI • IC • FCC Approved & Certified





DATASHEET


RFD22102 RFduino DIP

RFD22121 USB Shield RFD22122 RGB LED / Button Shield RFD22123 Servo Shield RFD22124 PCB USB Shield RFD22125 Proto Shield RFD22126 Dual AAA Battery Shield RFD22127 Single AAA Battery Shield RFD22128 CR2032 Battery Shield RFD22130 MicroSD Shield RFD22131 Dual Relay Shield

RFD90101, RFD90102, RFD90103, RFD90104, RFD90105 Eval / Dev Kits

An RFduino "Shield" is a modular accessory that directly plugs into the RFduino.

Shrunk an Arduino to the size of a finger-tip and made it Wireless!



Stackable & plugs directly into breadboards

RFduino is a Bluetooth 4.0 Low Energy BLE RF Module with Built-In ARM Cortex M0 Microcontroller for Rapid Development and Prototyping Projects


Simple to use Arduino IDE and sketches running on professional grade hardware

RFD22301, RFD22102 CE • ETSI • IC • FCC Approved & Certified RFduino.com • sales@RFduino.com 1601 Pacific Coast Hwy • Suite 290 Hermosa Beach • CA • 90254 Tel: 949.610.0008



RFD22102 RFduino DIP

The RFduino is a Bluetooth 4.0 Low Energy BLE RF Module with Built-In ARM Cortex M0 Microcontroller for Rapid Development and Prototyping Projects. It features the RFD22301 SMT Module.






Dimensions: X: 0.900" (22.86mm) Y: 1.140" (28.95mm) Z: 0.725" (18.4mm)

Description	Min	Nom	Max	Notes
VDD - Supply Voltage	2.1 V	3.0 V	3.6 V	
General Purpose I/O (GPIO) input high voltage	0.7 * VDD		VDD	
General Purpose I/O (GPIO) input low voltage	VSS		0.3 * VDD	
Output standard drive current		0.5 mA		
Output high drive current		5 mA		Max 3 pins
ULP Current with RC OSC Running		4uA		
Transmit Current		12mA		
Receive Current		12mA		
ARM CPU Running Current		4mA		

RFD22102 Programming Interface



Manufactured by RF Digital Corp. - Support: support@RFduino.com or http://forum.rfduino.com/ 2

RFD22301, RFD22102 CE • ETSI • IC • FCC Approved & Certified RFduino.com • sales@RFduino.com 1601 Pacific Coast Hwy • Suite 290 Hermosa Beach • CA • 90254 Tel: 949.610.0008



3

RFduino IDE & Programming Tools

Program the RFD22102 RFduino DIP using the Arduino IDE. Download RFduino Quick Start Guide: <u>http://forum.rfduino.com/index.php?topic=14.0</u> Or go to <u>http://RFduino.com/</u> and click on Forum.

Using the free Arduino IDE you can instantly load many different pre-written examples and be up and running with your applications quickly and easily.

Open Source iOS sample apps for iPhone and iPad are available in the Apple App Store In the http://www.RFduino.com there is already an Android sample app published, it is the first of many others to follow, which are contributed by the RFduino community.

Download RFduino library: <u>https://github.com/RFduino/RFduino</u> Or go to <u>http://RFduino.com</u> and click on Download.

New Open	Ctrl+N Ctrl+O			
Sketchbook Examples Close Save Save As Upload Upload Using Programmer Page Setup Print Preferences Quit	Ctrl+W Ctrl+S Ctrl+Shift+S Ctrl+Shift+U Ctrl+Shift+U Ctrl+Shift+P Ctrl+P Ctrl+Comma Ctrl+Q	01.Basics 02.Digital 03.Analog 04.Communication 05.Control 06.Sensors 07.Display 08.Strings 09.USB 10.StarterKit ArduinoISP	• • • • • • •	
	-	LiquidCrystal	•	
		RFduinoBLE RFduinoNonBLE SD Servo	•	AdvertisementContinuou AdvertisementInterval AdvertisementPeriodic ColorWheel
		SPI Wire	•	Connection LCD LedButton PowerLevel
		RFd	uin	Proximity Robot Robot2

RFD22301, RFD22102 CE • ETSI • IC • FCC Approved & Certified





iOS Sample Apps for iPhone & iPad

There are currently 4 iOS sample Apps in the Apple App Store for free download. There are also Android apps being developed by other developers, one of which has already been published on the RFduino forum located at http://forum.RFduino.com

The source for the sample Apps can be found at https://github.com/RFduino

Image: AT&T 2:50 PM § 94% ■ Disconnect RFduino Temp 30.00 °C 30.00 °F 86.00 °F	III.AT&T TO III:43 AM \$52% CP	Itsconnect 8:00 PM 99% Image: Non- Disconnect RFduino LedBtn Press and hold the button below to turn on the green led on the RGB Shield. Button Button Press and hold Button1 on the RGB Shield to change the image below.
the 4 sample apps to your iOS of Temperature App: <u>https://itunes.apple.com/us/app/ temperature/id668832196?mt=8</u> Color Wheel App: <u>https://itunes.apple.com/us/app/ colorwheel/id685753295?mt=8</u> LED / Button App: <u>https://itunes.apple.com/us/app/ ledbutton/id704045041?mt=8</u> Servo App:	/ <mark>rfduino-</mark> / <mark>rfduino-</mark>	Init_AT&T To T:43 PM 86% INF Disconnect RFduino Servo Servo Output: A B C D Servo Position (0-180 degrees): Value: 90 - + 0 90 180
Source for apps located at: <u>http</u>		


RFD22301, RFD22102 CE • ETSI • IC • FCC Approved & Certified






RFD22121 USB Programming Shield

The RFD22121 USB Programming shield, plugs into any USB port and is used to load sketches (code) onto the RFduino. The RFD22121 can plug into any solderless breadboard and the RFduino can plug on top of it, or even below it. It can also be used as a UART with its on-board FTDI chip. Three color LEDs indicate TXD, RXD and Power. The on-board 3.3V regulator can be used to supply power to the RFduino as well as other shields and in some cases the rest of your circuit. Once code is loaded onto the RFduino, this RFD22121 programming shield can be detached to save size and cost. It can be used to program the RFD22102 RFduino DIP or the RFD22301 RFduino SMT module.




Dimensions: X: 0.900" (22.86mm) Y: 1.514" (38.46mm) Z: 0.725" (18.4mm)



RFD22122 RGB LED / Pushbutton Shield

The RFD22122 RGB LED / Pushbutton shield plugs onto the RFduino. It has 2 button inputs with 10k resistor pull downs and it also has an RGB LED with series LEDs.



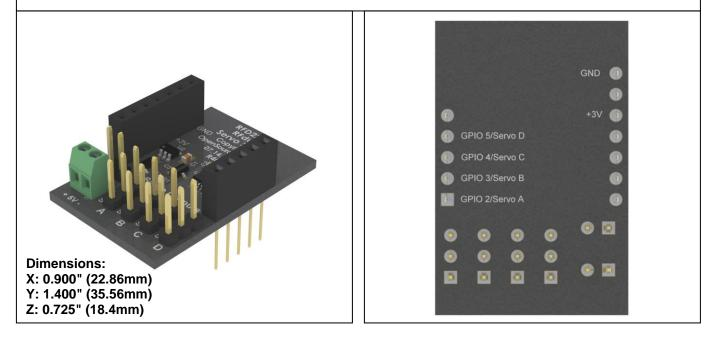
RFD22301, RFD22102 CE • ETSI • IC • FCC Approved & Certified






RFD22123 Servo Shield

The RFD22123 Servo shield plugs onto the RFduino. It can drive up to 4 servos and has a dual supply input. 3V input for RFduino interface and 5V to 6V supply input for driving the servos.



RFD22124 PCB USB Shield

The RFD22124 PCB USB shield is the exact same item as the RFD22121 USB shield shown above, except it does not have a formed metal USB connector, it instead uses a PCB type USB connector.





RFD22301, RFD22102 CE • ETSI • IC • FCC Approved & Certified RFduino.com • sales@RFduino.com 1601 Pacific Coast Hwy • Suite 290 Hermosa Beach • CA • 90254 Tel: 949.610.0008



RFD22125 Proto Shield

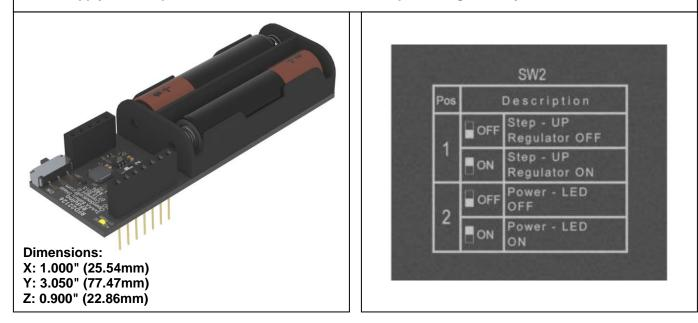
The RFD22125 Proto shield is used for building your own prototype shields for the RFduino. It provides access to the 3V supply rail and ground, in addition to a free grid area in the center for soldering.





RFD22126 Dual AAA Battery Shield

The RFD22126 Dual AAA Battery shield, requires two AAA batteries. It has a step-up regulator that is set to supply 3.3V output, even when the AAA batteries drop in voltage as they run down over time.



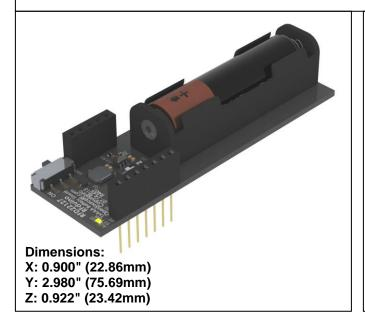
RFD22301, RFD22102 CE • ETSI • IC • FCC Approved & Certified






RFD22127 Dual AAA Battery Shield

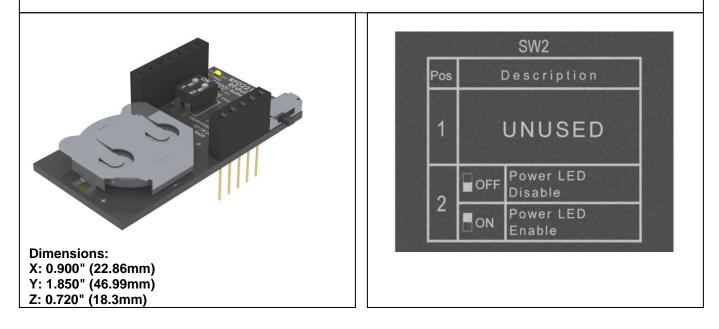
The RFD22127 Single AAA Battery shield, requires one 1.5V AAA battery. It has a step-up regulator that supplies 3.3V output, even when the 1.5V AAA battery drops in voltage as they run down over time.





RFD22128 CR2032 Coin Battery Shield

The RFD22128 CR2032 Coin Battery shield, requires one CR2032 3V battery.




RFD22301, RFD22102 CE • ETSI • IC • FCC Approved & Certified






RFD22130 MicroSD Shield

The RFD22130 MicroSD shield allows easy use of MicroSD for access to gigabytes of external memory.





Dimensions: X: 0.900" (22: 286mm) Y: 1.400" (35: 56mm) Y: 0.775" (19.69mm)

RFD22301, RFD22102 CE • ETSI • IC • FCC Approved & Certified RFduino.com • sales@RFduino.com 1601 Pacific Coast Hwy • Suite 290 Hermosa Beach • CA • 90254 Tel: 949.610.0008 Based On RFD22301 RF Digital RF Module

Rapid Development & Prototyping Kits







RFD22301, RFD22102 CE • ETSI • IC • FCC Approved & Certified









CE, ETSI, IC, FCC Compliance Information

IC & FCC Compliance Information

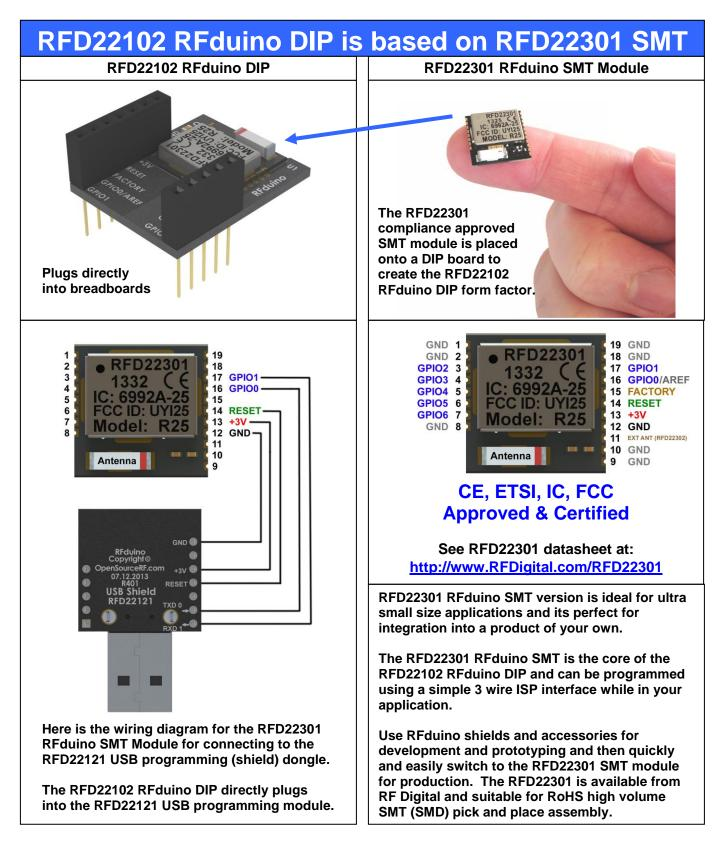
The RFD22301 is IC and FCC Modular Approved and Certified for Canada and USA, therefore for use of the RFD22301 module in your product does not require further IC or FCC testing for an intentional radiator for compliance of the RFD22301. Detail instructions and IC and FCC notices shown later in this data sheet. Any modifications made to the RFD22301 will void the IC and FCC Approval and Certification. The RFD22301 has an integrated on-board chip antenna. You simply include the RFD22301 in your product and follow the IC and FCC notices and information below and place the appropriate label on your product to indicate that it includes an IC and FCC approved module and no further testing would be required for the module.

CE / ETSI Compliance Information

The RFD22301 is CE (ETSI) Tested. See declaration of conformity later in this document.

RFD22301, RFD22102 CE • ETSI • IC • FCC Approved & Certified REGUINO www.REduino.com • sales@REduino.com 1601 Pacific Coast Hwy • Suite 290 Hermosa Beach • CA • 90254 Tel: 949.610.0008





RFD22301, RFD22102 CE • ETSI • IC • FCC Approved & Certified RFduino.com • sales@RFduino.com 1601 Pacific Coast Hwy • Suite 290 Hermosa Beach • CA • 90254 Tel: 949.610.0008



Industry Canada Information

This device complies with Industry Canada licence-exempt RSS standard(s). Operation is subject to the following two conditions: (1) this device may not cause interference, and (2) this device must accept any interference, including interference that may cause undesired operation of the device.

Le présent appareil est conforme aux CNR d'Industrie Canada applicables aux appareils radio exempts de licence. L'exploitation est autorisée aux deux conditions suivantes : (1) l'appareil ne doit pas produire de brouillage, et (2) l'utilisateur de l'appareil doit accepter tout brouillage radioélectrique subi, même si le brouillage est susceptible d'en compromettre le fonctionnement.

IC LABEL

Relating to Model Number R25 (RFD Part Number: RFD22301)

The unit should have a permanently attached label in a conspicuous location with the following statement:

Contains IC: 6992A-25

NOTES:

1. Industry Canada does not specify the size of the label or the lettering thereon. The only requirement is that the text be legible.

RFD22301, RFD22102 CE • ETSI • IC • FCC Approved & Certified





SAMPLE FCC STATEMENT TO BE INCLUDED IN USER'S MANUAL

Relating to Model Number R25 (RFD Part Number: RFD22301)

INSTRUCTION TO THE USER (if device DOES NOT contain a digital device)

The user is cautioned that changes or modifications not expressly approved by the party responsible for compliance could void the user's authority to operate this equipment.

INSTRUCTION TO THE USER (if device contains a digital device)

This equipment has been tested and found to comply with the limits for a class B digital device, pursuant to part 15 of the FCC Rules. These limits are designed to provide reasonable protection against harmful interference in a residential installation. This equipment generates, uses and can radiate radio frequency energy and if not installed and used in accordance with the instructions, may cause harmful interference to radio communications. However, there is no guarantee that interference will not occur in a particular installation. If this equipment does cause harmful interference to radio or television reception, which can be determined by turning the equipment off and on, the user is encouraged to try to correct the interference by one or more of the following measures:

- * Reorient or relocate the receiving antenna.
- * Increase the separation between the equipment and receiver.
- * Connect the equipment into an outlet on a circuit different from that to which the receiver is connected.
- * Consult the dealer or an experienced radio/TV technician for help.

In order to maintain compliance with FCC regulations, shielded cables must be used with this equipment. Operation with non-approved equipment or unshielded cables is likely to result in interference to radio and TV reception. The user is cautioned that changes and modifications made to the equipment without the approval of manufacturer could void the user's authority to operate this equipment.

RFD22301, RFD22102 CE • ETSI • IC • FCC Approved & Certified





FCC LABEL

Relating to Model Number R25 (RFD Part Number: RFD22301)

The unit should have a permanently attached label in a conspicuous location with the following statement:

Contains FCC ID: UYI25

This device complies with Part 15 of the FCC Rules. Operation is subject to the following two conditions:

(1) This device may not cause harmful interference and

(2) this device must accept any interference received, including interference that may cause undesired operation.

NOTES:

1. The FCC does not specify the size of the label or the lettering thereon. The only requirement is that the text be legible.

2. If the entire label can not be placed on the unit due to space constraint, only FCC ID may be displayed on the unit. In such cases, the compliance statement will have to be included in the "user's manual". NOTE: Device must be smaller than a man's palm.

** If the unit also interfaces with phone line, it requires additional information on the label - refer to part 68 information **

RFD22301, RFD22102 CE • ETSI • IC • FCC Approved & Certified





RoHS Declaration Of Conformity November 17, 2013

RF Digital declares that part numbers

- RFD22301
- RFD22102
- RFD22121
- RFD22122
- RFD22123
- RFD22124
- RFD22125
- RFD22126
- RFD22127
- RFD22128
- RFD22130
- RFD22131

are manufactured with RoHS materials.

RF Digital Corporation

1601 Pacific Coast Highway, Suite 290 Hermosa Beach, CA 90254

RFD22301, RFD22102 CE • ETSI • IC • FCC Approved & Certified





DECLARATION OF CONFORMITY

November 17, 2013

RF Digital declares that part numbers

• RFD22301 (Model Number R25) • RFD22102

comply with ETSI EN 300 440-2 power requirements

as called out in the R&TTE V1.2.1 Directive

Technical documents for the above mentioned part numbers are held at

RF Digital Corporation 1601 Pacific Coast Highway, Suite 290 Hermosa Beach, CA 90254 RFD22301, RFD22102 CE • ETSI • IC • FCC Approved & Certified

RFduino.com • sales@RFduino.com 1601 Pacific Coast Hwy • Suite 290 Hermosa Beach • CA • 90254 Tel: 949.610.0008



Important Notice

RFduino is being manufactured by RF Digital Corp. (hereafter referred to as RF Digital).

RF Digital reserves the right to make corrections, modifications, and/or improvements to the product and/or its specifications at any time without notice.

RF Digital assumes no liability for the user's product and/or applications.

RF Digital products are not authorized for use in safety-critical applications, including but not limited to life-support applications.

RF Digital assumes no liability for parts or their application beyond replacement or refunding the original purchase price.

All trademarks and trade names belong to their respective owners.

Information provided in this document is for reference only. The user must conduct testing and prototyping on their own for their own application. This document only provides an example of a possible use for the parts shown in this design and requires actual testing to confirm its accuracy or validity or proper application. There is NO suggestion that the devices shown in this document should be used for the implied application. There is no guarantee or warranty of suitability for any specific application. The information disclosed in this document is AS-IS. By using any information contained in this document you are assuming all risks and liability associated therewith. RF Digital reserves the right to make corrections, modifications, changes and/or improvements to specifications or details at any time without notice or obligation. RF Digital assumes no liability for the user's product and/or applications. RF Digital products are not authorized for use in safety-critical applications, including but not limited to life-support applications. RF Digital assumes no liability for parts or their application beyond replacement or refunding the original purchase price paid to RF Digital.

Limited Product Warranty

RF Digital warrants that RF Devices manufactured by RF Digital are free from defects in material and workmanship, for Ninety (90) Days from date of delivery. RF Devices covered by this warranty and returned to RF Digital within the Ninety Day Warranty Period will be eligible for replacement, repair, or credit, limited to the amount RF Digital was paid for the RF Device. To obtain a remedy under this Warranty, the following conditions must be met: (1) Customer must notify RF Digital in writing promptly on discovery of the deficiency with reasonable detail within the Warranty Period; (2) Customer must return the RF Devices to RF Digital promptly upon receipt of an RMA from RF Digital, at Customer's risk and expense; and (3) RF Digital confirms the claimed deficiency is present. If all of these conditions are met, RF Digital, at its sole option, will either replace or repair the RF Device or credit Customer's account for the amount the Customer paid to RF Digital for the RF Device.

End of document.